

#### **Project Title**

Storage & Documentation of Trachy Components

#### **Project Lead and Members**

Project lead: Xanthe Chin Anne Project members: Qatrunnada Binte Mohamad Shalan

#### **Organisation(s) Involved**

Ng Teng Fong General Hospital, Jurong Community Hospital

#### Healthcare Family Group(s) Involved in this Project

Nursing

#### **Applicable Specialty or Discipline**

Intensive Care Unit

#### **Project Period**

Start date: Nov 2020

#### Aims

- Standardise storage of tracheostomy components
- Implement itemisation and documentation for trachy components

#### Background

See poster appended / below

#### Methods

See poster appended / below

#### Results

See poster appended / below



#### **Lessons Learnt**

A standardized method of storage, itemization and documentation has overall shown as useful in preventing the loss of trachy components. This project increases the productivity of staff while reducing costs and enabling a better patient experience, and can be looked into being applied for the care of all tracheostomized patients.

#### Conclusion

See poster appended / below

#### **Project Category**

Care & Process Redesign, Quality Improvement, Job Effectiveness, Value Based Care, Productivity, Operational Management, Logistics Management, Inventory Management

#### Keywords

Tracheostomy, Itemisation

#### Name and Email of Project Contact Person(s)

Name: Xanthe Chin Anne Email: xantheannenp@gmail.com

### **STORAGE & DOCUMENTATION** SAFETY QUALITY **OF TRACHY COMPONENTS**

### **Members**:

Xanthe Chin Anne & Qatrunnada Binte Mohamad Shalan

## **Problem and Aim**


## **Problem for Improvement**

Approximately 30% of tracheostomized patients in the ICU experienced the loss of tracheostomy components (eg. Inner cannulas, occlusion caps, speaking valves) between September and October 2020. Investigations showed that this was due to varying methods of storage, along with the lack of itemisation and documentation. These loss requires the need to replace those missing components for patient care and use, hence incurring extra costs to patients.

## **Selected & tested changes**

1. Trachy box & Itemisation of trachy components

EXPERIENCE



### **Project aim:**

- Standardise storage of tracheostomy components
- Implement itemisation and documentation for trachy components

## **Problem Analysis**

**Process before interventions** 

Updated as of:

**V PRODUCTIVITY** 

2. Documentation of components using epic smartphrase: .Keepingtrache upon these 5 scenarios--

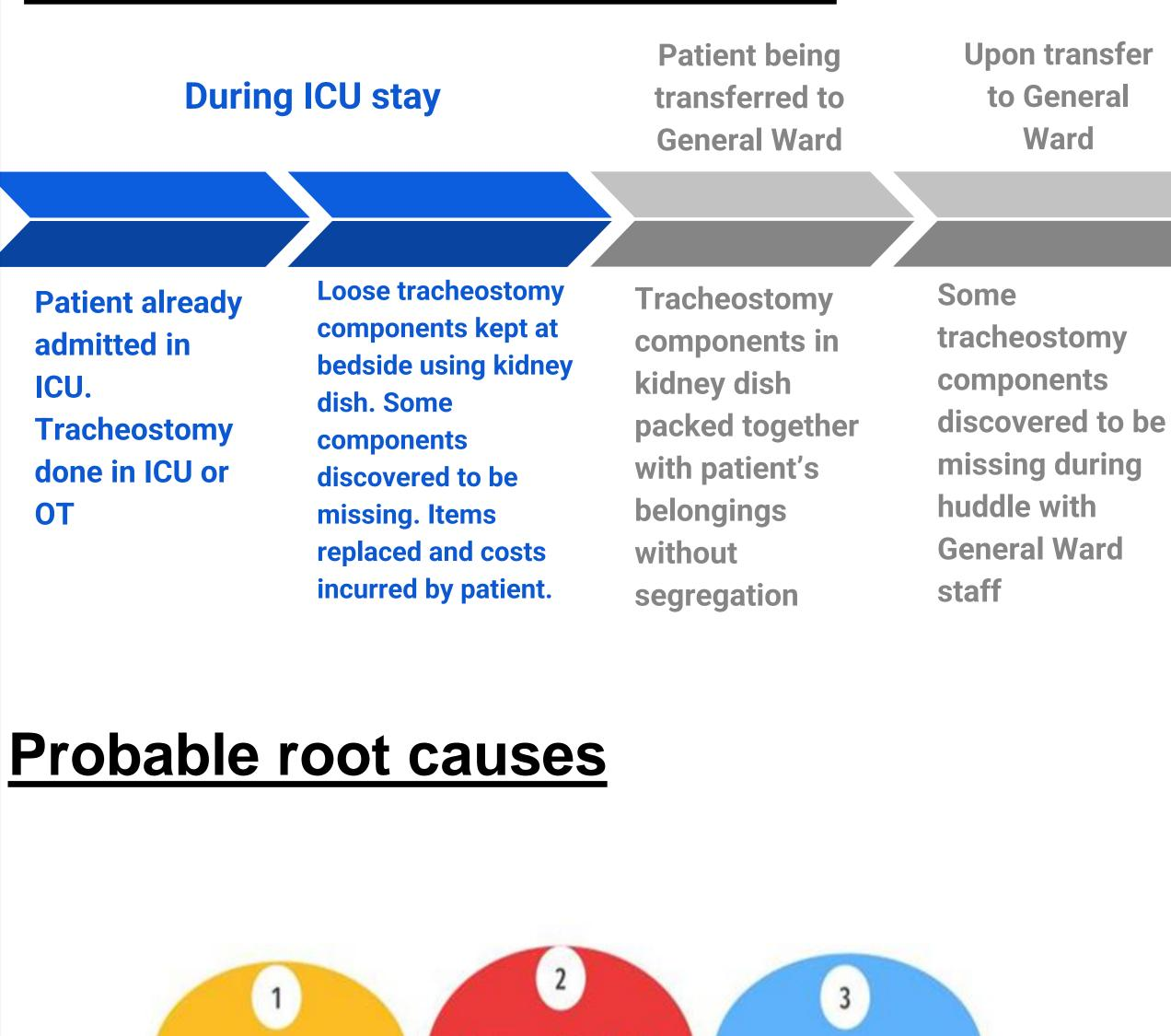
### 1. After **bedside tracheostomy** in ICU

2. After planned/emergency change of patient's trachy in ICU

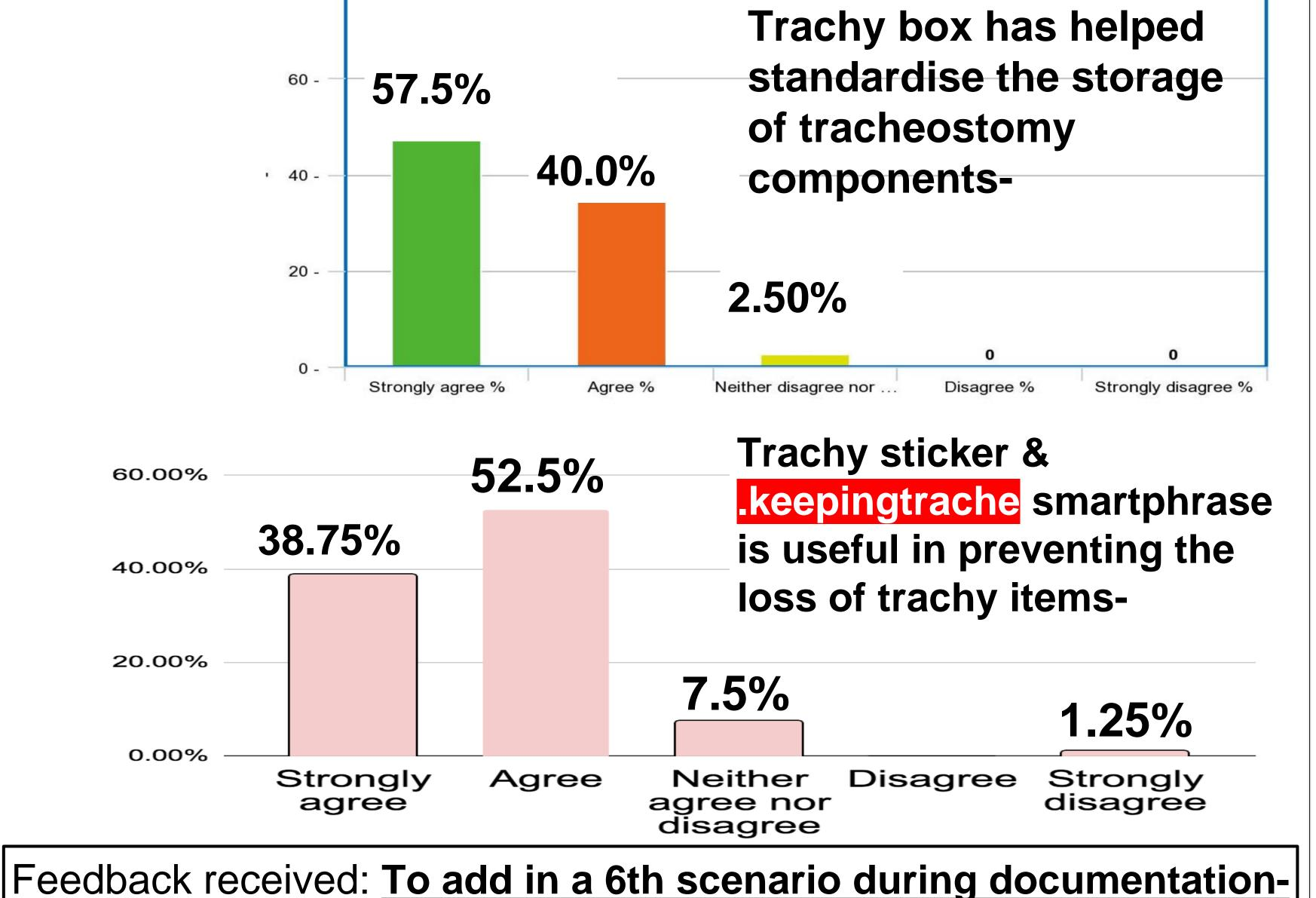
3. During ICU admission post tracheostomy procedure in OT

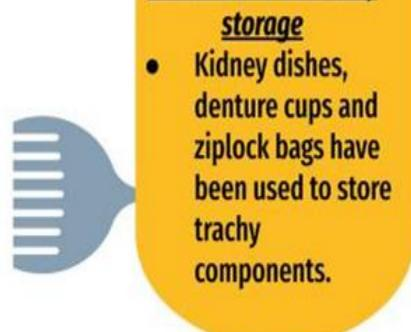
- 4. After **new items have been added** to patient's trachy box (by Dr/Nurse/RT/ST)
- 5. After patient is transferred to ICU (from home/GW/OT) with pre-existing trachy

## **Survey results of tested changes**



Absence of itemisation





No standardisation of

Nil keeping track No reference of of what trachy trachy components components despite different patient have post brands/sets used, tracheostomy. and upon different Increased risk of possible scenarios of loss with multiple tracheostomization. teams using these components.

Lack of documentation

# Ng Teng Fong General Hospital



Loss of

trachy

components

### 6. Prior to GW transfer

## **Spread Changes, Learning Points**

A standardized method of storage, itemization and documentation has overall shown as useful in preventing the loss of trachy components. This project increases the productivity of staff while reducing costs and enabling a better patient experience, and can be looked into being applied for the care of all tracheostomized patients.